# $L U X V I \Xi W$

**PRODUCT HANDLE OPTIONS** 

#### HANDLE OPTIONS

### $L \cup X \vee I \equiv W$


#### SLIDE SLIM



With its slender silhouette, the Slide slim handle offers a refined and understated elegance to your doors.

- Minimal design aesthetic
- Ergonomically designed and tested
- · Multi-lock points for security
- Non-keyed exterior



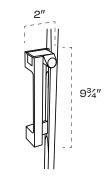


Matte Black

#### **SLIDE GRAB**








Slide grab handle combines minimalistic aesthetics with rgonomic design, offering a sleek and comfortable solution for effortless door opening.

- Premium concealed flip-latch handle
- Multi-point locking for security
- Keyed exterior lock options



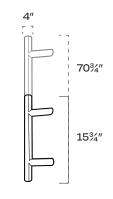


#### HANDLE OPTIONS

## $\mathsf{L} ~ \mathsf{U} ~ \mathsf{X} ~ \mathsf{V} ~ \mathsf{I} ~ \Xi ~ \mathsf{W}$

#### LADDER





The ladder handle redefines door aesthetics with a cylindrical design that seamlessly blends form and function.

- Multiple color and finish options
- Full-sash custom option
- Ergonomically designed and tested





#### **PIVOT EMBEDDED**



The Pivot embedded handle resides within the glass, presenting an innovative and contemporary design that not only elevates the aesthetic of the door but also ensures a seamless, minimalist appearance.

- Minimal design aesthetic
- Ergonomically designed and tested
- Custom LED options

#### FINISHES



Jet Black

### $L \cup X \vee I \equiv W$

#### TILT+TURN HIDDEN LATCH



The Tilt+Turn hidden handle discreetly blends into the window frame, offering a seamless and elegant solution that allows for both tilting and turning functionalities with a modern twist.

- Handle is integrated within the sash
- Concealed hinges
- Ergonomically designed and tested





#### **TILT+TURN STANDARD**



The Tilt+Turn standard handle provides a versatile and user-friendly solution, allowing for easy operation and flexibility in controlling the tilt and turn functionalities of your window.

- · Premium concealed flip-latch handle
- Multi-point locking for security
- Keyed exterior lock options





Jet Black

### $L \cup X \vee I \equiv W$

#### SWING TWIST



The twist handle offers a practical and straightforward solution, providing reliable functionality with a timeless design for everyday use.



- Minimal design aesthetic
- Ergonomically designed and tested
- Multi-lock points for security

